
The new caravan generation

Camper® | Nomad | Beduin Scandinavia






Dethleffs classics

Reinvented three times over!

When Arist Dethleffs invented the "camper car" in 1931, he could hardly have imagined that he was not only creating a unique travel companion for his family, but also introducing an entirely new way to holiday. Camping surged in popularity during the 1950s and remains a favourite holiday choice for many to this day.

Inseparably linked to this legacy are the iconic names Camper®, Nomad and Beduin. For decades, these models have exemplified the renowned Dethleffs quality, crafted in the Allgäu region. The latest generation of these Dethleffs classics has been fully redesigned, once again embodying the pioneering spirit of Arist Dethleffs.

Welcome to the original!



LIVING

The caravan for families

The Camper® has been the ideal family caravan since 1952. The latest generation has been further refined with enhanced features and a modern interior designed to make the whole family feel instantly at home. Every model comes with a comprehensive standard specification, including hot water preparation and outstanding safety equipment, such as a premium AL-KO chassis with shock absorbers, an anti-sliding coupling and self-adjusting AAA brakes.

Perfect for families – thanks to smart, family-focused layouts with bunk beds. In the 730 FKR, there's even an additional seating lounge for the kids.

For many models with transverse bunk beds, an optional third bunk is available on request.



Yes we camp!

The perfect living space for camping fans big and small! The new Camper® features a redesigned interior that is sleek and modern. A stylish blend of sage-green overhead locker doors, beige surfaces and a contemporary wood tone creates a striking contrast with black accents, adding vibrancy to the space.

- + "Floating backrests" add an incredible sense of lightness to the space
- + The streamlined, handle-free overhead lockers are slightly recessed at the bottom for increased headroom
- + Choose from three chic upholstery fabrics, some in twotone designs, featuring interesting stitching and premium materials
- + A wide selection of family-friendly bunk-bed layouts is available, most of which include an optional triple bunk



The Camper 560 FMK offers up to six berths when the optional triple bunk bed is included. The spacious U-shaped seating lounge provides enough room for everyone. • 560 FMK | Downtown

The Camper® – a great place to live.



The kitchens in the Camper® series offer plenty of room and storage space. The new cooker and sink layout provides generous workspace at the front, making holiday cooking a delight.



The 137-litre fridge/freezer combination is part of the standard specification, offering plenty of room to keep everything fresh.



The new gas cooker with electric ignition features extra-sturdy pan supports. The arrangement of the burners makes it easy to cook with a large pan and a standard pot at the same time.



The practical kitchen pull-out securely holds spices, vinegar, oil and even larger bottles, keeping them within easy reach (model-dependent).



A great place to sleep – thanks to 15 cm-thick 7-zone cold foam mattresses made of climate-regulating material. The open sink area offers ample space to move around. Alternatively, a separate bathroom can be ordered. • 560 FMK



Single beds are popular because they allow you to get up without disturbing your partner. On request, the single beds can be converted into a spacious sleeping area using a pull-out slatted frame and various cushioning elements. • 460 EST



Kids love bunk beds! Most transverse bunk beds can also be ordered as triple bunks. A wardrobe and a linen cupboard ensure the children's room stays neat and organised. $\, \cdot \, 560 \, \text{FMK} \,$

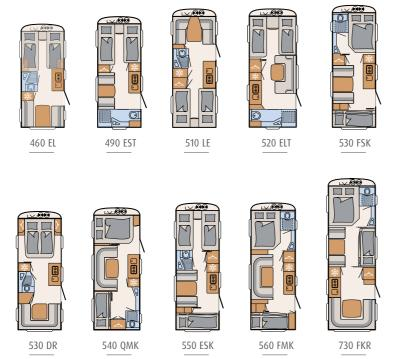
6 CAMPER® 7

Finishes



Smooth sides, White (option)

Layouts



Upholstery

Downtown (standard)



Rooftop




City Vibes

Highlights





You can find detailed information about the new









- Step right in! The 650 mm-wide habitation door provides easy access to the caravan and is secured with a Safelock mechanism featuring two steel bolts
- The 150 mm-thick 7-zone cold foam mattresses made from climate-regulating material and paired with a slatted wood base provide exceptional sleeping comfort
- The Camper® offers plenty of easily accessible storage space, with at least one large compartment accessible from outside via a service flap
- There's also plenty of space inside the bench lockers, which can be opened without removing the cushions. A practical support holds the lid open for easier access
- The overhead lockers are equipped with the Dethleffs
 AirPlus system, which prevents a build-up of condensation
 on the interior walls
- The stylish black spotlights can be repositioned along the power rails as needed, as can the USB charging port

8 CAMPER® 9

Camping in every season

The Allgäu region is home to harsh winters – and it's been our home since 1931! As we still have real winters, we mostly know what is especially needed for winter camping. All Dethleffs caravans are suitable for winter use as standard. For frequent use in icy and snowy conditions, we recommend our expertly crafted Winter Comfort Packages, designed to make your caravan truly winterproof.

Built on years of experience, this equipment ensures your caravan stays warm and cosy, even during the coldest nights, while preventing the water system from freezing.



A holiday home parked right next to the ski slopes, with a warm and cosy interior just like home!



Stay safe throughout the cold season with a winterproof caravan equipped with the Winter Comfort Package from Dethleffs.

Suitable for winter use: at an outside temperature of 0°C, the vehicle's interior can be permanently heated to 20°C.

Winterproof: it must be possible to heat a completely cold vehicle from -15°C to +20°C in just four hours.



Detailed information about our winterised caravans can be found at:
www.dethleffs.com/winter-specialist

Enter the digital era

Standard in all Camper®, Nomad and Beduin Scandinavia models: the System Information Unit (SIU)! This digital information centre sends essential vehicle data straight to your smartphone via an app.

Thanks to the System Information Unit and the Dethleffs Connect app, you can transform your caravan into a digital information centre and keep an eye on important vehicle information at all times – via an app on your mobile phone or tablet. The levelling system and voltage display come pre-installed as standard, and additional sensors are available from Dethleffs Original Accessories:

www.dethleffs-original-zubehoer.com



Available sensors and their functions



Gas leve

A sensor on the base monitors the gas bottle's fill level



Nose weight display

The correct support load is essential for driving stability – this is measured at the support wheel



Levelling (standard)

Provides a visual indication of whether the caravan is level



vre pressure

Sensors installed in the valve caps reliably measure the tyre pressures



Voltage

Displays battery voltage (if a battery is installed)



Fill level indicator: water

Displays the fresh water tank level in multiple levels



Contact

Installed on the windows and/or the skylight to show their open/closed status



Temperature

Displays the current temperature in the fridge or interior

22 YOUR WINTER EXPERT 23

