## **Globetrail Performance**



## The new Globetrail Performance



#### **Highlights**

- + Exceptional shower experience: floor-level centre bathroom with high-quality fold-away sink
- + Extra-large sleeping area: 2.00 m x 1.40 m in a 6 m-long vehicle
- + Preparation for trailer tow hitch with cable set and controller
- + OZ Racing 18" alloy wheels (Original Accessories)
- + Standard front extension with continuous overhead lockers, including across the rear
- + Spacious half-dinette with 50 cm-wide table with variable swivel extension
- + Bench seat with backrest tilt adjustment: optimum travelling comfort for passengers
- + "Discover Media" navigation and infotainment system with 26 cm (10-inch) touch display, 4 loudspeakers and mobile phone interface with inductive charging function
- + Light and Visibility Package provides even better visibility with automatic headlights, "Light Assist" high beam control, rain sensor and assistance light
- + Powerful 120 kW (163 hp) engine and automatic transmission as standard
- + Central locking system with "Keyless-Go" keyless start system
- + Electric parking brake creates extra space in the cockpit
- + Heated multifunction leather steering wheel with controls for a wide range of vehicle functions
- + Digital cockpit with high-resolution TFT colour display

Generous
standard
specification



places of interest and much more.















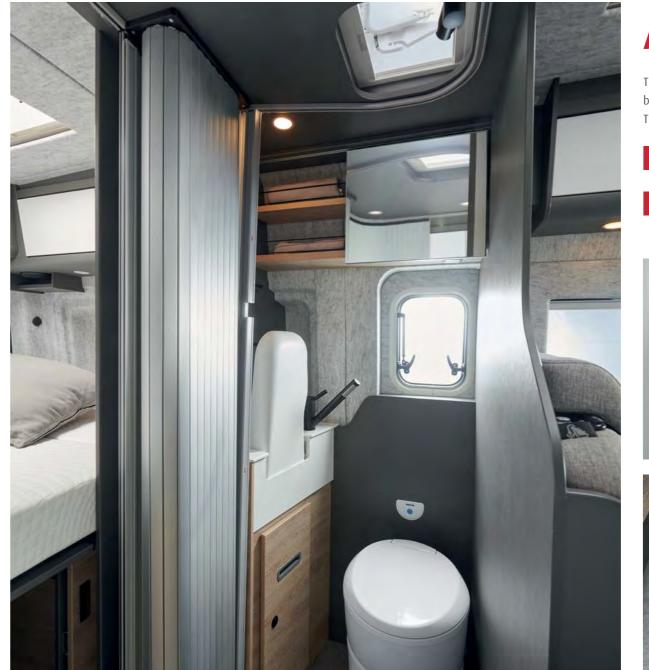
#### A great place to live.

Cosy and spacious: half-dinette seating lounge with 50 cm-wide swivel table.

- The bench seat includes a backrest with tilt adjustment for maximum travelling comfort. The fabric wall panelling is sound-absorbent and breathable, creating a pleasant atmosphere inside the vehicle.
- The kitchen features a variety of shelves as well as a fixed tap. The large handleless drawers can accommodate all kinds of kitchen utensils and are equipped with a central locking system.







#### A real shower room.

The unique centre bathroom offers plenty of space and privacy. The blind separates the bathroom from the living room and bedroom. There is no step between the bathroom and passageway.

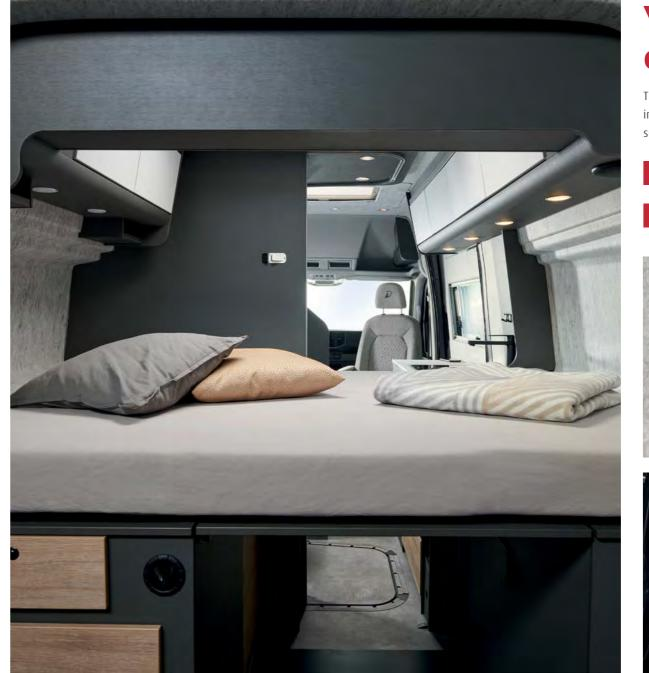
1 The sink can easily be folded away to create extra space.

2 Exclusive to the Globetrail: a floor-level shower.









# Your canopy bed on wheels.

The extra-large mattress (2.00 x 1.40 m) allows two people to sleep in total comfort in the Globetrail. The spring plate system comfortably supports the spine.

- 1 Various shelves and lights in all the right places create a pleasant ambience.
- The bed can be easily converted into a large storage space without the need to install or remove rails or slats.





## Even more comfort.

Many thoughtful details make driving and camping with the Globetrail Performance simply a pleasure. Its stylish, elegant ambience and sensible, practical equipment are designed to make your life on the road easier.


- Practical drawers for accessories and small items.
- The pull-out fridge at the front is easy to reach from all sides.
- Continuous overhead lockers with integrated lights.
  Push-to-open flaps.
- 4 Extendable integrated worktop.
- Cleverly integrated step to the double bed.











# Looking for that little something extra?

Dethleffs Original Accessories let you customise your camper van to your heart's content – to ensure you feel completely at home on the road.

- 1 Safe
- 2 Driver's cabin carpet
- 3 Mosquito net for rear door
- 4 Fabric storage bag
- 5 Rear extension
- 6 Alloy wheels



You can find more exciting offers and promotions online at

www.dethleffs-original-zubehoer.com













